



10" Ceramic Woofer

Program Power 450 W Rated impedance 8 Ohm

10"- 250 mm Nominal diameter

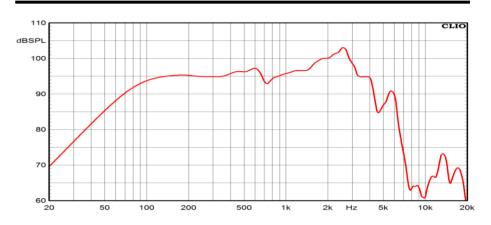
Sensitivity (2,83V/1m) 96 dB

Voice coil diameter 2 in - 50 mm Frequency Range 70-4000 Hz

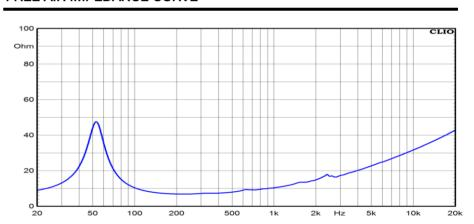
SPECIFICATIONS

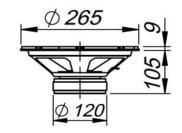
Nominal Diameter		10''- 250 mm
Rated Impedance		8 Ohm
Nominal Power Handling ¹		220 W
Program Power ²		450 W
Sensitivity ³		96 dB
Frequency Range ⁴		70-4000 Hz
Minimum Impedance		-
Basket Material		Steel
Magnet Material		Ferrite
Cone Material		Doped cellulose fiber
Cone Shape		-
Surround		Cotton fabric
Suspension		Cotton fabric
Voice Coil Diameter		2 in - 50 mm
Voice Coil Winding Material		Aluminum
Voice Coil Length		12,7 mm - 0,5 in
Voice Coil Former Material		Aluminum
Connection type		-
Ferrofluid		No
Magnetic Gap Height		8 mm - 0,31 in
Max. Peak to Peak Excursion		-
Efficiency Bandwidth Product EBP		104
Recommended Loading		Sealed box
Volume / Tuning frequency		35 Lt (dm³)- 1,236 cuft
Maximum recommended frequency		-
Alternative Available Version	8 Ohm	PFXC10.50W
	4 Ohm	CME250

FREQUENCY RESPONSE CURVE 6



FREE AIR IMPEDANCE CURVE 7





T/S PARAMETERS 8 Ohm

Resonance frequency	Fs	52 Hz
DC Resistance	Re	5,75 Ohm
Mechanical Q Factor	Qms	4,2
Electrical Q Factor	Qes	0,5
Total Q Factor	Qts	0,45
BI Factor	BI	10,5 Tm
Effective Moving Mass	Mms	29,5 g
Equivalent Cas air loaded	Vas	65 lt (dm³) - 2,3 cuft
Suspension Compliance	Cms	-
Effective Piston Diameter	D	220 mm - 8,66 in
Effective piston area	Sd	380 cm ² - 58,9 sq in
Max. Linear Excursion ⁵	Xmax	4,5 mm - 0,18 in
Voice Coil Inductance @ 1kHz	Le	1,6 mH
Half-space Efficency	ŋ0	1,8 %

MOUNTING AND SHIPPING INFORMATION

Overall Diameter	265 mm - 10,43 in
Baffle Cutout Diameter	238 mm - 9,37 in
Flange and Gasket Thickness	9 mm - 0,35 in
Total Depth	114 mm - 4,49 in
Bolt Circle Diameter	253 mm - 9,96 in
Bolt Holes Quantity and Diameter	8 / 4,5 mm - 0,18 in
Net Weight	2,7 Kg - 5,95 lb
Shipping Units	1 Pc

NOTES

- ¹ Nominal power is determined according to AES2-1984 (r2003) standard.
- ² Program Power is defined as 3 dB greater than the Nominal rating.
- Sensitivity represents the averaged value of acoustic output as measured on the forward central axis of cone, at distance 1m, when connected to 2,83V sine wave test signal.
 Frequency range is given as the band of frequencies delineated by the lower and upper limits where the output level drops by 10 dB below the rated sensitivity in half space environment.
- 5 Linear Math. Xmax is calculated as (Hvc-Hg)/2 + Hg/4 where Hvc is the coil depth and Hg is the gapdepth.
- ⁶ Frequency response curve In the range above 150 Hz is measured on infinite baffle conditions and simulated as per recommended loading in the range below 150 Hz.